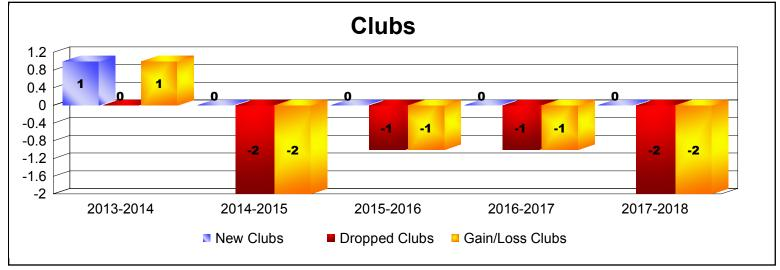
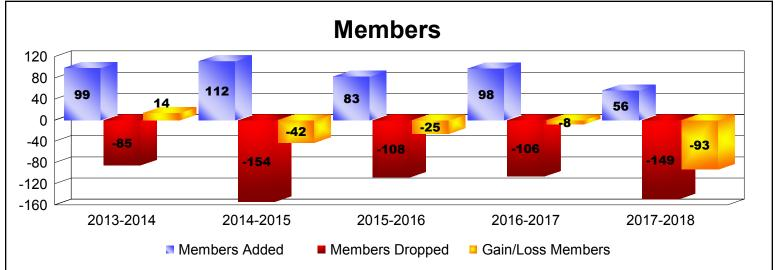
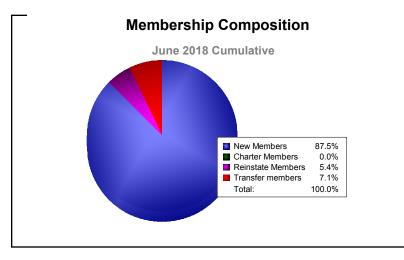
District 8 L

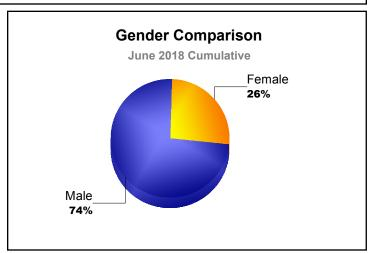
As of June 2018 Cumulative

Year	New Clubs	Dropped Clubs	Gain/ Loss Clubs	New Members	Charter Members	Reinstate Members	Transfer Members	Total Member Added	Total Members Dropped	Gain/ Loss Members
2013-2014	1	0	1	66	31	0	2	99	-85	14
2014-2015	0	-2	-2	91	14	2	5	112	-154	-42
2015-2016	0	-1	-1	78	1	2	2	83	-108	-25
2016-2017	0	-1	-1	89	0	3	6	98	-106	-8
2017-2018	0	-2	-2	49	0	3	4	56	-149	-93
Average	0	-1	-1	75	9	2	4	90	-120	-31









MBR0065 Page 1 of 1 8/27/2018 9:26:54AM